

Recycling of Red Mud as a Building Material via a Stabilization/Solidification Method

AYLIN YILDIZ, AYLIN AKYILDIZ and ESRA TINMAZ KÖSE*

Çorlu Engineering Faculty, Namik Kemal University, 59860 Çorlu, Tekirdag, Turkey

*Corresponding author: E-mail: mustay22@gmail.com; aylinfirinci@hotmail.com; ayildiz@nku.edu.tr

(Received: 27 October 2011;

Accepted: 20 July 2012)

AJC-11860

This study examines stabilization/solidification techniques for red mud/cement systems that involve the production of construction products while minimizing contamination and recycling the red mud. In these techniques, the polluted components of red mud are fixed in a cement body *via* adsorption and confinement mechanisms and thus, the possible impact of these pollutants on the environment is minimized. In the first step of this study, the physical, chemical, radioactive and mineralogical properties of the material used were determined. Second, red mud was used to replace portland cement in the following proportions: 0, 5, 10, 15, 20, 25, 30, 40 and 50 % of portland cement by weight. Finally, the usability of red mud as a construction product and the environmental effects of such usage were determined.

Key Words: Red mud, Concrete, Recycling, Stabilization/solidification.

INTRODUCTION

The use of solid wastes in the building industry can contribute to achieve the sustainable development of certain industrial activities, while it might help to reduce production costs. Selected wastes may be considered alternative/secondary raw materials, gaining an intrinsic value in the market while costs for disposal are eliminated¹.

Stabilization/solidification (S/S) technologies are expected to increase in treating hazardous wastes prior to land disposal ²⁻⁴. Cement based stabilization/solidification processes are particularly appropriate for heavy metal-contaminated wastes, sludge and soils⁵⁻⁷. Solidification/stabilization is a process that involves the mixing of a waste with a binder to reduce the contaminant leachability by both physical and chemical means and to convert the hazardous waste into an environmentally acceptable waste form for land disposal or construction use⁸. Solidification/stabilization method for red mud, both the beneficial use of red mud will be evaluated and the environmental impacts will be minimized since the contaminators within will be fixed in solidified form.

Red mud is a solid waste derived from bauxite refining processes, chiefly the Bayer process. Its disposal poses a significant environmental problem due to its high alkalinity and fine particle size⁹. Through this process, bauxite is digested in a concentrated caustic soda (NaOH) solution at high pressure and elevated temperatures (270 °C), in order to obtain the alumina trihydrate (Al₂O₃·3H₂O)^{10,11}. This process leads to the formation of insoluble hydroxides where the impurities are concentrated, after proper washing, settling and filtration operations. Such is the case of the red mud, containing goethite (α -FeOOH), hematite (α -Fe₂O₃), bohemite (γ AlO(OH)), quartz (SiO₂), sodalite (Na₄Al₃SiO₁₂Cl) and gypsum (CaSO₄·2H₂O) as major phases and calcite (CaCO₃), whewellite (CaC₂O₄·H₂O), gibbsite [Al(OH)₃] and TiO₂ as minor components¹⁰. Obviously, the exact composition of the mud depends on the origin of bauxite and also on processing details. Physically, the red mud particles are fine (< 10 µm) and then show high surface area (13-22 m²/g). Due to its composition, it generates highly alkaline (pH 10-12.5) slurries when mixed with water, since it releases OH⁻ ions^{2,10,12}. This characteristic contributes to the hazardous classification of such waste¹³.

In general, the production of 1 ton alumina generates 1-2 ton(dry weight) of red mud. Thus, the storage of these massive amounts is economically and environmentally problematic, due to the risk of contamination of natural resources and living organisms^{14,15}. In this way, efforts have been made to develop suitable treating methods, such as drying and neutralization. The correct storage and containment was also optimized¹⁶ while distinct reuse ways are under evaluation. These include applications in the agriculture or in the treatment of wastewater, as additive to plastic or ceramic materials (bricks, tiles)^{14,17,18}. Cement based materials are obvious attractive solutions, since production rates are also massive. Red mud has been tested in the production of special Portland clinkers¹⁹⁻²², as source of iron oxide and alumina, or additive of mortars or concretes^{12,23-25} acting as pigment (due to the high concentration of iron and titanium oxides) or as pozzolan.

	CHEMICAI	L COMPOSI	FIONS OF T		ABLE-2 ID (DATA O	BTAINED F	ROM THE X	RD ANALY	'SIS)	
Oxide	SiO ₂	Al_2O_3	Fe_2O_3	CaO	MgO	SO_3	Na ₂ O	K ₂ O	TiO ₂	P_2O_5
Red mud (wt %)	13.254	21.995	36.422	4.452	0.293	5.486	12.532	0.520	4.497	0.021

However, the high alkalinity or the presence of vestiges of caustic soda²⁶ and the radiological aspects²⁷ may limit the amount to be added.

The aim of this study is to determine the usability of red mud as a construction product and to research the environmental effects of such a usage. For this purpose, eight series of concrete specimens were prepared using Portland cement and a varying amount of ash (0 % to 50 %) to study the stabilization of red mud by solidification.

EXPERIMENTAL

Red mud: Experiments were done using red mud resulting from the combustion of coal for home heating in the town of Çorlu in the Tekirdag Province of Turkey. Table-1 shows the physical properties of the red mud. The chemical compositions, metal content, radioactivity levels and specific surface area of the red mud were determined using an X-ray fluorescence spectrometer and X-ray diffraction spectroscopy (XRD), conductivity measurements (WTW Cond. 330i Set) and a surface area analysis (quantachrome instruments, Nova 400E model), respectively. The major elements analyzed in red mud are detailed in Table-2. The heavy metal content and the radioactivity analysis of the red mud are shown in Tables 3 and 4, respectively.

TABLE-1 PHYSICAL PROPERTIES OF THE RED MUD					
Parameter Value					
Colour		Red			
Density	kg/m ³	1310.46			
Pore volume	cc/g	0.019			
Specific surface area	m²/g	13.765			
Electrical conductivity	dS/m	10.58			
pH		8.60			

TABLE-3 METAL CONTENT IN THE RED MUD						
Element	As	Zn	Cr	Ni		
Red mud (wt %)	0.020	0.000	0.074	0.043		

RA	DIOACTI		BLE-4 ALYSIS OF 7	THE RED M	UD
Element	Cs-134	Cs-137	K-40	Ra-226	Th-232
Red mud (Bq/kg)	< 4.4	< 5.7	110.4 ± 22.4	128.1 ± 3.2	357.4 ± 9.6

The mineralogical analysis of the ash specimen was carried out using a Cu X-ray tube (1.5405 Angstroms) and quartz, hematite, calcite, feldspar and magnesioferrite were observed in the compound. The XRD pattern is given in Fig. 1, SEM micrograph of the red mud is given Fig. 2 and a plot of the surface area of the red mud is given in Fig. 3.

Characterization of the other materials: Cement (CEM I 42.5 R) was supplied from Akçansa, in Turkey. It complied with the requirement of European Standards EN 197-1. The

physical, chemical and mechanical properties of the cement are given in Table 5.

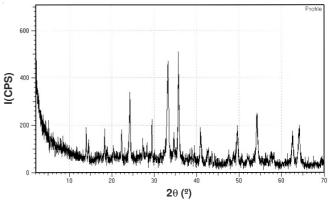


Fig. 1. XRD pattern of the red mud


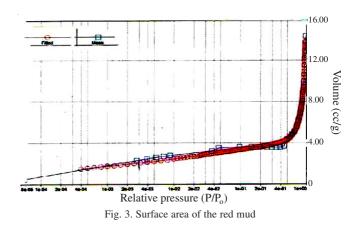


Fig. 2. SEM micrograph of the red mud



A maximum 22 mm nominal size of the crushed aggregate was used. The coarse aggregates were calcareous stone: crushed stone I (6-12 mm), crushed stone II (12-22 mm), natural sand (0-3 mm) and crushed dusty stone dusty (0-6 mm). The granulometric curves and the mixture size distribution are provided in Fig. 4. The specific gravities of the raw materials are listed in Table-6.

TADLE 5

TABLE-5 PHYSICAL, CHEMICAL AND MECHANICAL PROPERTIES OF CEMENT				
	Properties	Unit	Cement	
	Insoluble residue	%	0.2500	
Chemical	SO ₃	%	3.2200	
properties	Loss on ignition	%	1.0000	
	Cl	%	0.0445	
	Specific gravity	g/cm ³	3.15	
	Initial setting time	min	146	
Dhysical	Final setting time	min	193	
Physical Properties	Volume expansion	mm	1	
Troperties	Specific surface area	cm ² /g	3710	
	Fineness 45 µm	%	5.8	
	Fineness 90 µm	%	0.3	
	Compressive strength, 2 days	MPa	28.9	
Mechanical	Compressive strength, 7 days	MPa	43.8	
Properties	Compressive strength, 28	MPa		
	days		58.3	

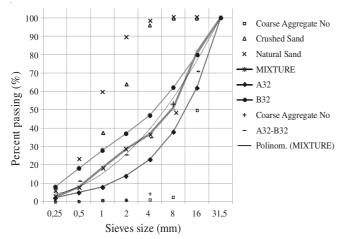


Fig. 4. Granulometric curves for the aggregates and mixtures

TABLE-6 SPECIFIC GRAVITY OF THE RAW MATERIALS						
Material	Portland cement	Crushed stone I	Crushed stone II	Natural sand	Crushed dusty stone	
Red mud (kg/m ³)	3.15	2.564	2.564	2.630	2.500	

Solidification method: The amount of cement used in the mixtures was 300 kg/m^3 . The volume of the aggregate was used to determine the aggregate weight. Red mud was used to replace portland cement at 0, 5, 10, 15, 20, 25, 30, 40 and 50 % by weight. Aggregate dry mixing was applied for approximately 30 s. Next, cement and red mud were added at different rates, dry mixing was applied for another 30 s, water was added to the mixture and the mixture was mixed for 1.5 min. After this period, the mixer was stopped and the mixture was left to rest for 1 min. A slump test was performed on every concrete sample produced and the slump value was set to approximately 7-8 cm in all of the mixtures. The mixtures were cast into cubic molds (150 mm \times 150 mm). The molds were then filled with concrete in three layers. Each layer was compacted using a vibrating table for 10 s and then stored in molds at room temperature for 24 h. After that, the specimens were removed from the molds. The specimens were cured in air at room temperature ($\approx 23-25$ °C and relative humidity ≈ 75 % - 85 %) for 7 and 28 days. After 7 and 28 days of curing, the samples were crushed and sieved to 9 mm and were extracted using leaching tests.

Compressive strength test: The compressive strength of the cubic specimens $(150 \times 150 \times 150 \text{ mm})$ was measured according to TS EN 12390-3 (2002) at the ages of 7 and 28 days. Three specimens were tested for each mixture at each age and the mean values were reported.

Leaching test: The stabilization/solidification efficacy was assessed from a chemical point of view according to the leaching (U.S. EPA TCLP) test. The U.S. EPA TCLP (toxicity characteristic leaching procedure)²⁷ method no. 1311 test consists of stirring the granular material (< 9 mm) with an acetic acid solution at pH 4.93 \pm 0.05 (fluid no. 2) with a liquid/solid ratio (L/S) of 20 for 18 h. After the test, samples were filtered through Whatman membrane filters (pore size 0.45 μ m). When the procedures were completed, the metal contents in the solutions were determined using inductively coupled plasma techniques.

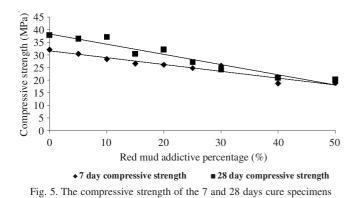
Water microorganism growth test: To study the effects of the produced concrete on water quality, a water microorganism growth test was done in accordance with BS 6920 (1996). For these measurements, the solidified material was left for 21 days in water whose dissolved oxygen content had been premeasured. According to the method, the difference in the amount of dissolved oxygen at the beginning and the end of the experiment was less than 2.4 mg/L, which means that no microbiologic reproduction had occurred in the medium.

RESULTS AND DISCUSSION

Compressive strength: Three specimens of solidified/ stabilized cement and a pure cement sample (blank sample) (Table-4) were subjected to compressive strength testing after curing using a compression machine. The ends of the specimens were ground flat and parallel before testing and the results reported are the average of three specimens. Among the concrete samples in which red mud was used in place of cement 5, 10, 15, 20, 25, 30, 40 and 50 % (for which 7-day cure samples were obtained) the group that yielded the value closest to the blank sample was the 10 % red mud group. For the 28day cure samples, the closest value to the blank sample was obtained from the 5 % mixture. As seen in Fig. 3, according to the 28-day cure results, the concrete samples that were produced with mixtures of up to 20 % red mud satisfy the 30 MPa strength requirement prescribed for C25 class concrete. The 7 and 28 days strength values and their differentiation rates are given in Table-7 and the compressive strength of the 7 and 28 days cure specimens is given Fig. 5.

As seen in Table-4 and Fig. 5, the inclusion of red mud reduced the strength of the concrete specimens. The loss of strength varied in a nearly linear manner as the percentage of red mud increased. When the curing time is taken into account, it can be observed that the strength increased with time. Notably, concrete specimens with compressive strength levels near 30 MPa could be prepared; this characteristic indicates that concrete specimens produced with red mud replacing cement in amounts of up to 20 % could be used as building materials.

TABLE-7 7 AND 28 DAYS COMPRESSIVE STRENGTH VALUES OF RED MUD AND THE PERCENT CHANGE						
Red mud	Compressive	e strength (MPa)	Percent	t change		
(%)	7 days	28 days	7 days	28 days		
0	32.12	37.98	100	100		
5	30.50	36.39	101	97		
10	28.35	37.34	101	84		
15	26.61	30.53	84	82		
20	26.26	32.11	87	88		
25	24.92	27.29	62	74		
30	25.70	24.25	64	78		
40	18.75	21.06	48	75		
50	18.96	20.20	32	53		



Leaching test: Table-8 shows the results obtained from the leaching test. It can be seen that the values of the heavy metals measured for the concrete specimens were similar to those obtained from the red mud samples themselves and to the blank concrete samples for each replacement percentage. Generally, as the percentage of cement replaced by red mudes in the concrete increased, the leachability of heavy metals also increased. Nevertheless, the values of the leachability of the concrete specimens were similar for all replacement percentages at both curing times. As seen in Fig. 4, according to the 28-day cure results, the concrete samples that were produced with mixtures of up to 20 % red mud satisfied the 30 MPa strength requirement prescribed for C25 class concrete. This replacement percentage is also the proper percentage to use according to the heavy metal values.

It can also be seen that the values of Ca, K, Na, Al, Fe and Si measured in the concrete specimens were similar to the values in the corresponding red mud samples.

Water microorganism growth test: The test (according to British Standards BS 6920) assesses the ability of a product to promote a significant degree of growth of aerobic microorganisms when they come into contact with water. This test takes 8 weeks to complete. As seen in Table-9, the difference in the amount of dissolved oxygen at the beginning and the end of the experiment was less than 2.4 mg/l (Table-10) for all percentages on both curing days. These results indicate that no microbiologic reproduction occurs in the medium for any of the percentages. The results indicate that the aforementioned mixtures containing red mud as an additive material did not experience any issues associated with microorganism reproduction.

TABLE-9 DISSOLVED OXYGEN VALUES IN WATER SAMPLES					
Sample	Dissolved O ₂ (start, mg/L)	Dissolved O ₂ (end, mg/L)	Difference (mg/L)	Action	
RM 5	7.4	6.2	1.2	Pass	
RM 10	7.4	6.6	0.8	Pass	
RM 15	7.4	6.9	0.5	Pass	
RM 20	7.4	6.6	0.8	Pass	
RM 25	7.4	6.7	0.7	Pass	
RM 30	7.4	6.9	0.5	Pass	
RM 40	7.4	6.5	0.9	Pass	
RM 50	7.4	6.6	0.8	Pass	

	TABLE-8 METAL CONCENTRATIONS IN THE US EPA TCLP (1311) LEACHATE AT 7 AND 28 DAYS									
			TCLP (mg/L)							
		Cd	Cr	Cu	Ni	Zn	Al	Fe	Mg	Si
RED MUD	(RM)	< 0.06	1.8076	< 0.6	3.3595	3.5335	390.782	61.5923	1210.44	1234.67
RM 0	7	< 0.06	0.2273	< 0.6	< 0.02	3.2589	5.8609	4.5121	148.256	185.248
	28	< 0.06	0.4706	< 0.6	< 0.02	2.9582	16.2493	3.6852	146.300	46.0539
RM 5	7	< 0.06	0.5422	< 0.6	< 0.02	1.0925	92.1864	1693.05	182.364	832.899
	28	< 0.06	0.5470	< 0.6	< 0.02	< 0.6	95.8173	2255.32	190.259	603.448
RM 10	7	< 0.06	0.6446	< 0.6	< 0.02	1.0240	132.983	2186.80	254.144	1095.90
	28	< 0.06	0.5607	< 0.6	< 0.02	< 0.6	108.230	1960.18	156.845	676.349
RM 15	7	< 0.06	0.5062	< 0.6	< 0.02	< 0.6	73.2932	1260.41	143.881	635.045
	28	< 0.06	0.3209	< 0.6	< 0.02	< 0.6	63.3489	1258.30	163.159	304.772
RM 20	7	< 0.06	0.6981	< 0.6	< 0.02	< 0.6	144.341	2061.10	137.085	1264.10
	28	< 0.06	0.4357	< 0.6	< 0.02	< 0.6	67.2728	875.267	173.386	383.925
RM 25	7	< 0.06	0.7093	< 0.6	< 0.02	< 0.6	170.562	2195.67	195.501	1300.99
	28	< 0.06	0.4642	< 0.6	< 0.02	< 0.6	105.869	1392.25	120.855	511.937
RM 30	7	< 0.06	0.4022	< 0.6	< 0.02	< 0.6	95.8681	25.7727	116.289	497.905
	28	< 0.06	0.4310	< 0.6	< 0.02	< 0.6	68.1729	953.712	117.595	350.897
RM 40	7	< 0.06	0.6862	< 0.6	< 0.02	< 0.6	138.617	1432.15	196.308	847.097
	28	< 0.06	0.5705	< 0.6	< 0.02	< 0.6	74.6566	741.007	197.779	351.219
RM 50	7	< 0.06	0.1068	< 0.6	< 0.02	1.6506	120.170	18.7678	66.8573	585.010
	28	< 0.06	0.6478	< 0.6	< 0.02	< 0.6	89.8093	602.542	271.668	352.837

TABLE 8

	TABLE-10 AQUATIC MICROO EQUIREMENTS (BS	
Result (mg l^{-1})	< 2.4	≥ 2.4
Action	Pass	Fail

Conclusion

The results of this study that investigated the recycling of red mud *via* solidification/stabilization methods can be summarized as follows:

• Increasing the percentage of red mud linearly reduced the strength of the concrete specimens because of the high organic content of the red mud.

• The strength increased with curing time.

• Concrete specimens produced with red mud replacing up to 20 % of the cement had compressive strength levels near the 30 MPa value prescribed for C25-class concrete.

• The leaching concentrations of metals in the manufactured concrete samples were compared with the red mud samples themselves and it was concluded that the solidification/stabilization process was a successful method for recycling red mud.

• The concrete samples that were produced with mixtures of up to 20 % red mud satisfied the 30 MPa strength requirement and this replacement percentage is the proper percentage to use, according to the heavy metal leaching results. The analysis carried out to determine the effects of the produced concrete samples on the water microorganisms revealed that the difference between the starting and ending concentrations of dissolved oxygen was 2.4 mg/L; therefore, there was no organic material dissolution and thus no reproduction of microorganisms.

• Taking into consideration the strength tests and the leaching and water microorganism growth experiments, it was concluded that red mud is suitable as an additive construction product when it is used to replace cement in proportions up to 20 %. Red mud used in this way has no hazardous impacts on the environment.

ACKNOWLEDGEMENTS

This paper was developed under the support of the project TUBITAK, 108Y233. The investigation of the use of building materials with the aim of disposing of different ash and mud samples.

DEEDENCES	
REFERENCES	
Densing D. Hater A.M. Caradian and LA	

- F. Raupp-Pereira, D. Hotza, A.M. Segadães and J.A. Labrincha, *Ceram. Int.*, 32, 173 (2006).
- I.M.C. Lo, C.I. Tang, X.D. Li and C.S. Poon, *Environ. Sci. Technol.*, 34, 5038 (2000).
- 3. D.L. Cocke, M.Y. Mollah, J.R. Parga, T.R. Hess and J.D. Ortego, *J. Hazard. Mater.*, **30**, 83 (1992).
- A.E. Daniels, J.R. Kominsky and P.J. Clark, J. Hazard. Mater, B, 87, 117 (2001).
- 5. B. Batchelor, Waste Manage., 26, 689 (2006).
- J.R. Conner, Chemical Fixation and Solidification of Hazardous Wastes, Van Nostrand Reihold, New York, (1990).
- 7. X.C. Qiao, C.S. Poon and C.R. Cheeseman, J. Hazard. Mater., 139, 238 (2007).
- 8. C.J. Shi and A. Fernandez-Jimenez, J. Hazard. Mater. B, 137, 1656 (2006).
- 9. Y.J. Liu, R. Naidu and H. Ming, *Geoderma*, **163**, 1 (2011).
- R.A. Hind, S.K. Bhargava and S.C. Grocott, *Colloid. Surf. A*, **146**, 359 (1999).
- M.J. Matteson and L. Orr, Filtration: Principles and Practices, Marcel Dekker Inc., New York, edn. 2 (1987).
- 12. S. Chandra, Waste Materials Used in Concrete Manufacturing, Noyes Publications, New Jersey, (1996).
- 13. L. Senff, D. Hotza and J.A. Labrincha, *Construct. Build. Mater.*, 25 163 (2011).
- L.G. Mason, Focus on Hazardous Materials Research. New York: Nova Science Publishers Inc., (2007).
- A.T. Hubbard, Encyclopedia of Surface and Colloid Science. New York: Marcel Dekker Inc., (2002).
- J.E. Kogel, in eds: K.J. Elzea, C.T. Nikhil and M.B. James, Industrial Minerals and Rocks: Commodities, Markets and Uses, US, edn. 7 (2006).
- 17. P. Somasundaran, Encyclopedia of Surface and Colloid Science, New York: Taylor & Francis Group, edn. 2 (2006).
- 18. J. Yang and B. Xiao, Const. Build. Mater., 22, 2299 (2008).
- 19. M. Singh, S.N. Upadhayay and P.M. Prasad, *Waste Manage*, **16**, 665 (1996).
- M. Singh, S.N. Upadhayay and P.M. Prasad, Cem. Conc. Res., 27, 1037 (1997).
- P.E. Tsakiridis, S. Agatzini-Leonardou and P. Oustadakis, J. Hazard. Mater., 116, 103 (2004).
- I. Vangelatos, G.N. Angelopoulos and D. Boufounos, J. Hazard. Mater., 168, 473 (2009).
- 23. J. Pera, R. Boumaza and J. Ambroise, Cem. Conc. Res., 27, 1513 (1997).
- P. Zhihua, L. Dongxu, Y. Jian and Y. Nanru, Cem. Conc. Res., 33, 1437 (2003).
- P. Zhihua, Z. Yanna and X. Zhongzi, J. Wuhan. Univ. Technol.-Mater., 24, 161 (2009).
- K. Kohno, A. Sugimoto and T. Kashiwai, The Effects of Finely Ground Silica, Silicafume and Red Mud on Alkali-Silica Reaction and Compressive Strength. Alkali-Aggregate Reaction. In: 8th International Conference, Taylor and Francis (1989).
- J. Somlai, V. Jobbágy, J. Kovács, S. Tarján and T. Kovács, *J. Hazard. Mater.*, **150**, 541 (2008).